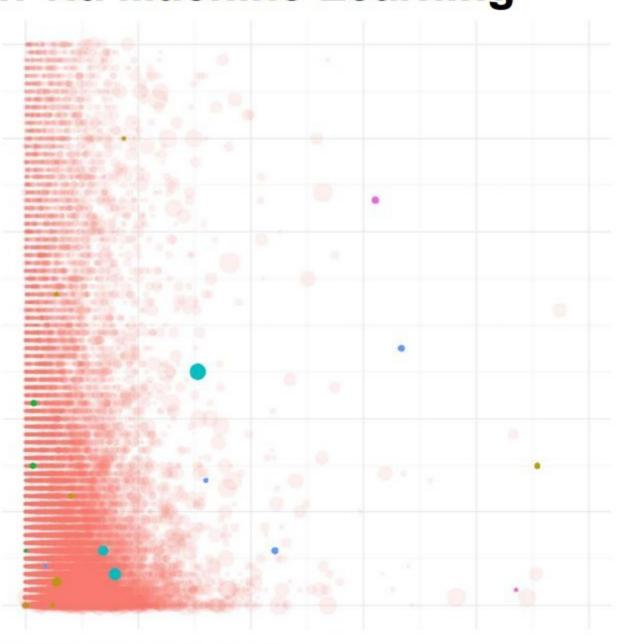
### SKYNET: Courier Detection via Machine Learning

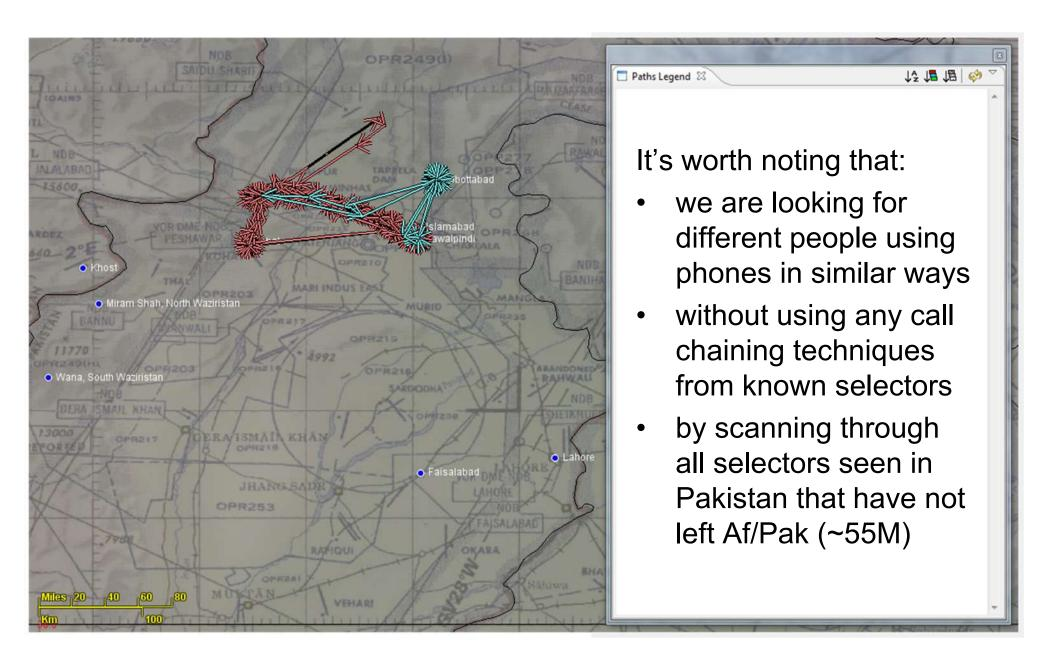


June 5, 2012

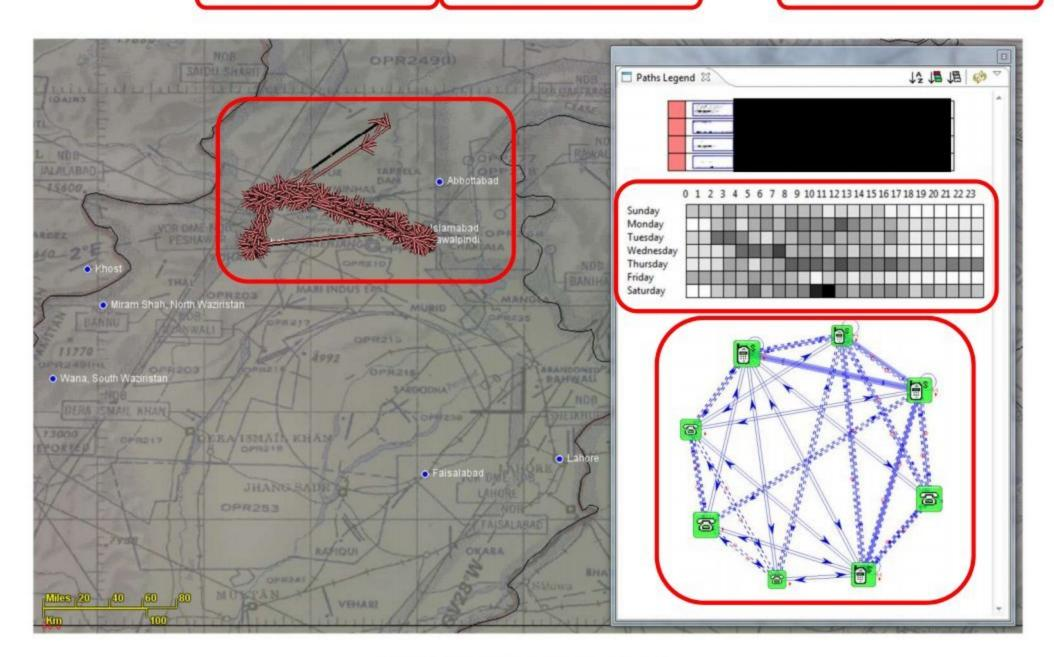




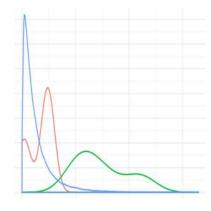
## Given a handful of courier selectors, can we find others that "behave similarly" by analyzing GSM metadata?



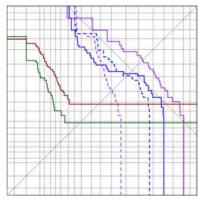
From GSM metadata, we can measure aspects of each selector's pattern-of-life, social network, and travel behavior



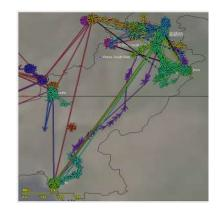
# This presentation describes our search for AQSL couriers using behavioral profiling



**Behavioral Feature Extraction** 

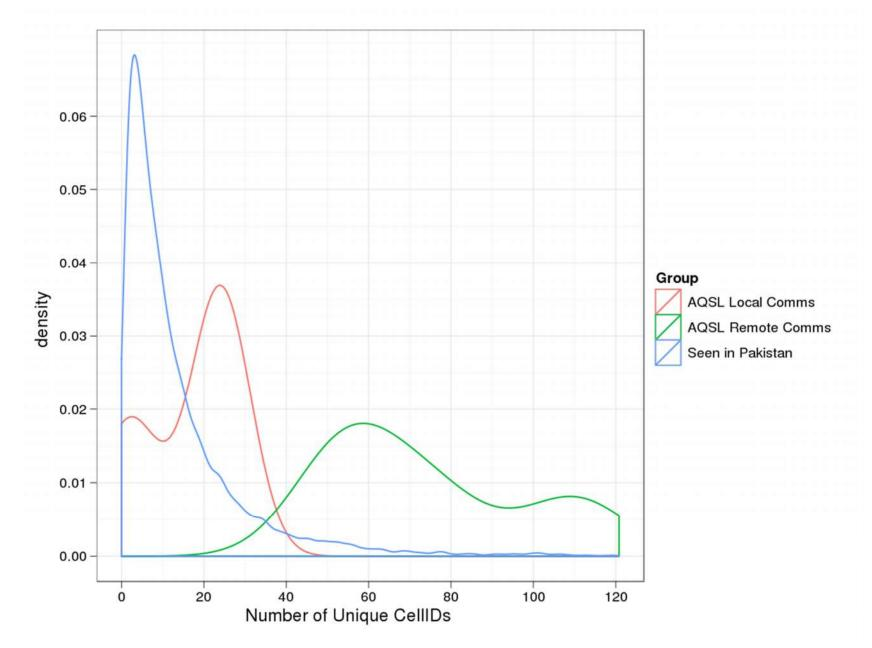


Cross Validation Experiment on AQSL Couriers



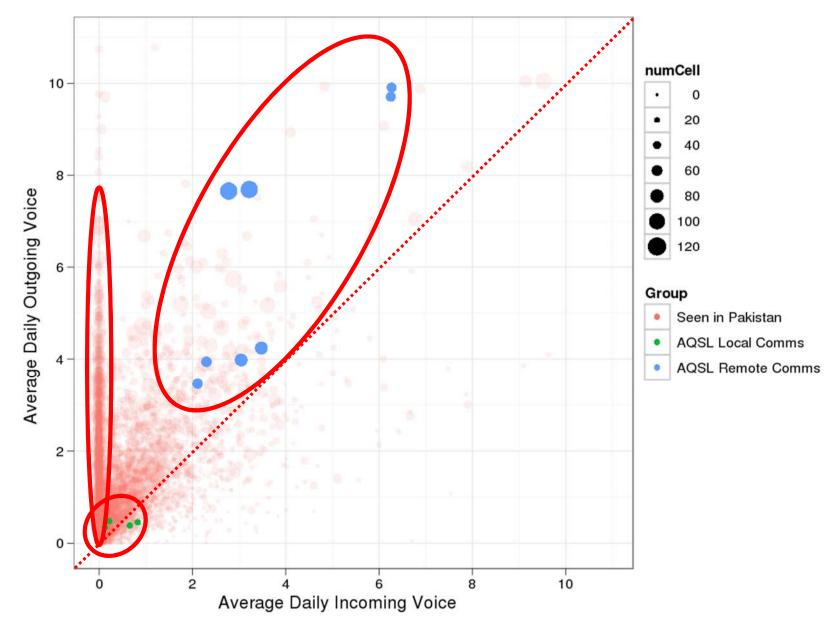
**Preliminary SIGINT Findings** 

# Counting unique UCELLIDs shows that couriers travel more often than typical Pakistani selectors

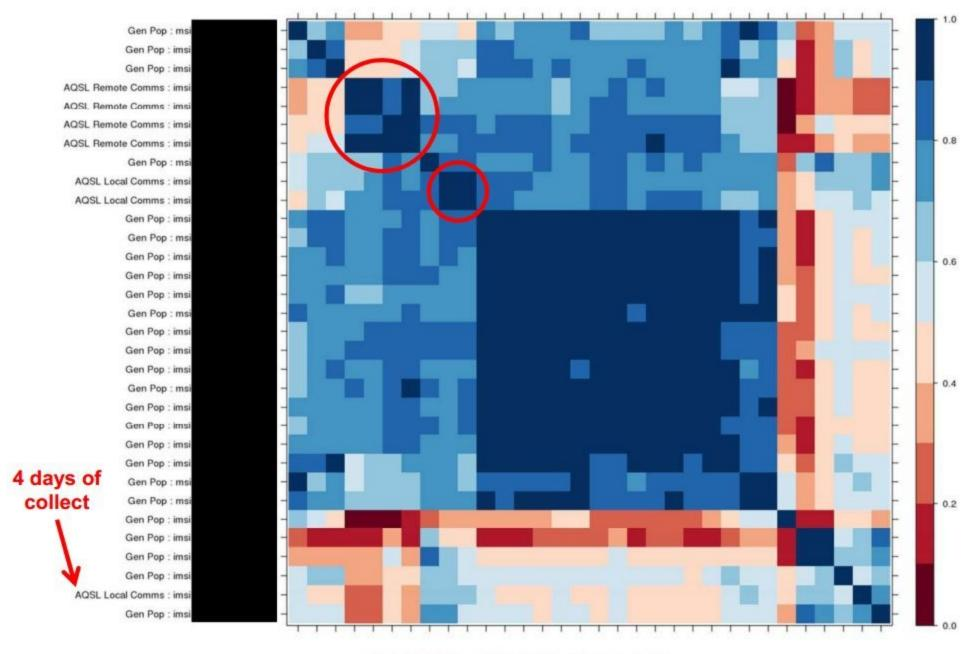


TOP SECRET//COMINT//REL TO USA, FVEY

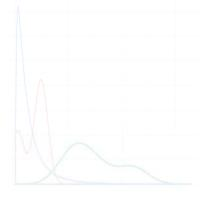
### By examining multiple features at once, we can see some indicative behaviors of our courier selectors



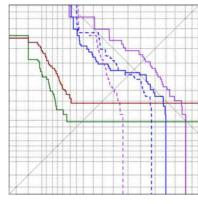
## Looking at a hierarchical clustering derived from all 80 features, the AQSL groups mostly stay together



# Now, we'll describe a cross validation experiment on the AQSL selectors that we were provided



**Behavioral Feature Extraction** 



Cross Validation Experiment on AQSL Couriers

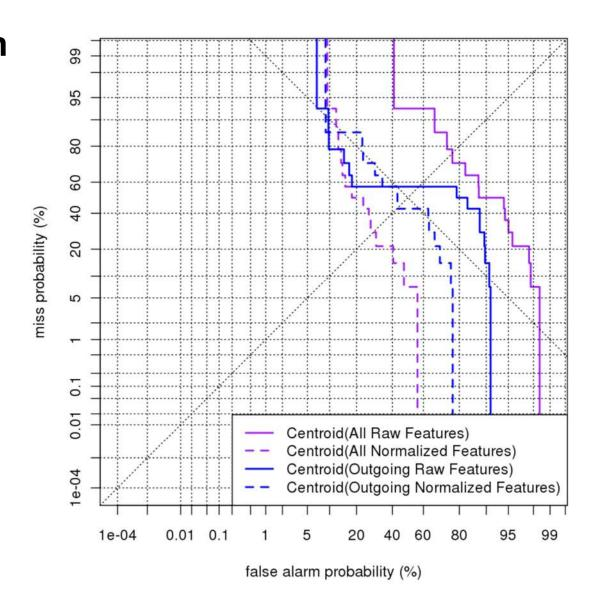


Preliminary SIGINT Findings

## Our initial detector uses the centroid of the AQSL couriers to "find other selectors like these"

### AQSL Cross-Validation Experiment

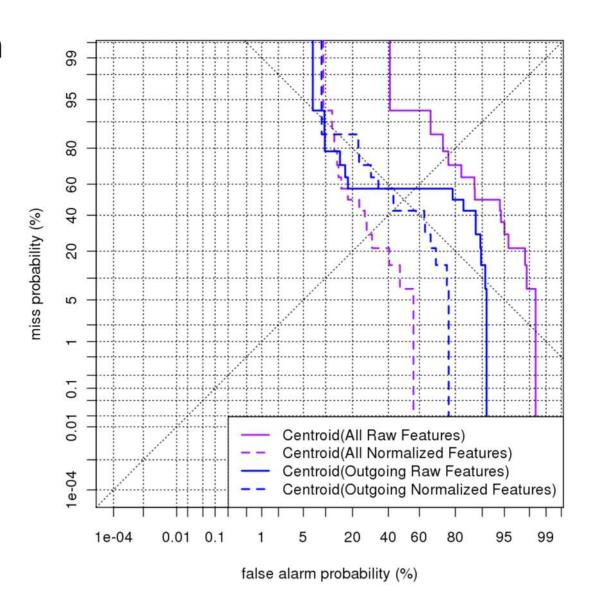
- 7 MSISDN/IMSI pairs
- Hold each pair out and score them when training the centroid on the rest
- Assume that random draws of Pakistani selectors are nontargets
- How well do we do?



## Our initial detector uses the centroid of the AQSL couriers to "find other selectors like these"

### AQSL Cross-Validation Experiment

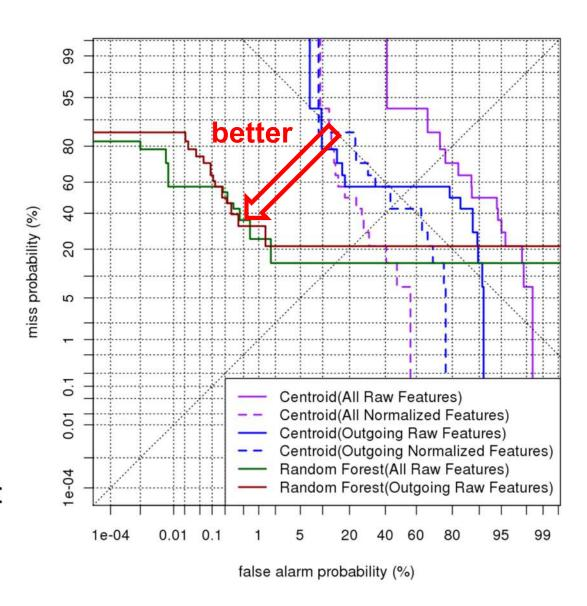
- Initial experiments showed EER in 10-20% range
- Here, performance is much worse against these nontargets:
  - Seen in Pakistan
  - Not seen outside of Af/Pak
  - Not FVEY selectors



### Statistical algorithms are able to find the couriers at very low false alarm rates, if we're allowed to miss half of them

### Random Forest Classifier

- 7 MSISDN/IMSI pairs
- Hold each pair out and then try to find them after learning how to distinguish remaining couriers fro n other Pakistanis (using 100k random selectors here)
- Assume that random draws of Pakistani selectors are nontargets
- 0.18% False Alarm Rate at 50% Miss Rate



# We've been experimenting with several error metrics on both small and large test sets

			100k Test Selectors		55M Test Selectors	
			False Alarm	Mean	Tasked	Tasked
			Rate at 50%	Reciprocal	Selectors in	Selectors in
Training Data	Classifier	Features	Miss Rate	Rank	Top 500	Top 100
None	Random	None	50%	1/23k (simulated)	0.64 (active/Pak)	0.13 (active/Pak)
Known Couriers	Centroid	All	20%	1/18k		
			43%	1/27k		
	Random Forest	Outgoing	0.18%	1/9.9	5	1
+ Anchory Selectors						

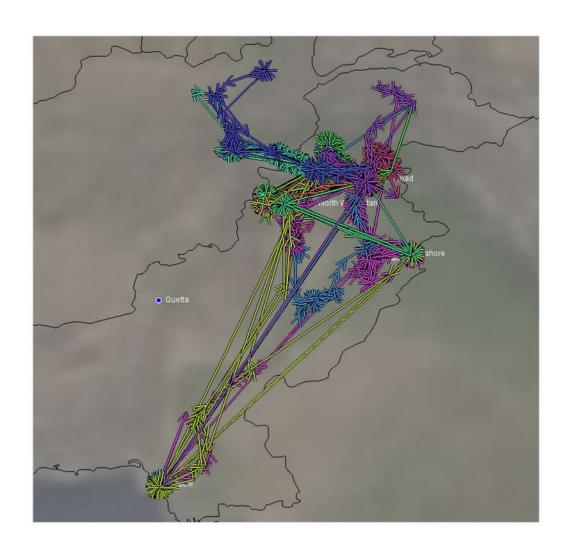
#### Random Forest:

- 0.18% false alarm rate at 50% miss rate
- 7x improvement over random performance when evaluating its tasked precision at 100

## To get more training data we scraped selectors from S2I11 Anchory reports containing keyword "courier"

### **Anchory Selectors**

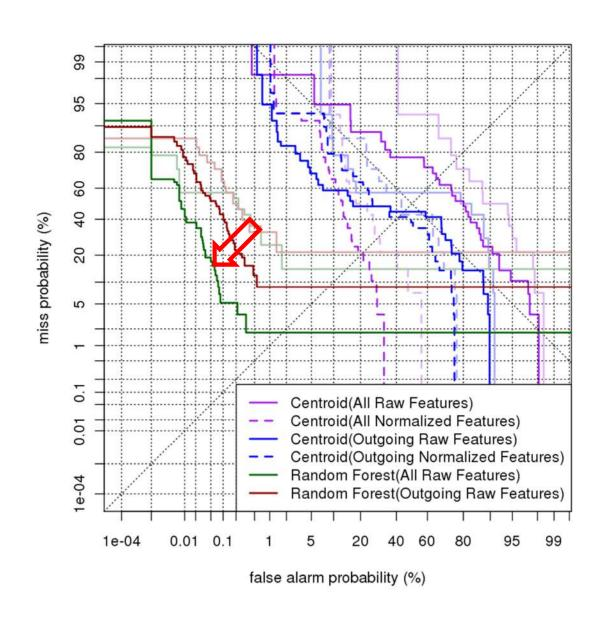
- Searched for reports containing "S2I11" AND "courier"
- Filtered out non-mobile numbers and kept selectors with "interesting" travel patterns seen in SmartTracker



### Adding selectors from Anchory reports to the training data reduced the false alarm rates even further

### **Anchory Selectors**

- Searched for reports containing "S2I11" AND "courier"
- Filtered out non-mobile numbers and kept selectors with "interesting" travel patterns seen in SmartTracker



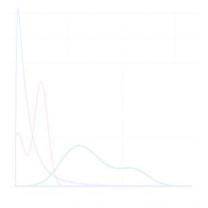
# We've been experimenting with several error metrics on both small and large test sets

			100k Test Selectors		55M Test Selectors	
			False Alarm	Mean	Tasked	Tasked
			Rate at 50%	Reciprocal	Selectors in	Selectors in
Training Data	Classifier	Features	Miss Rate	Rank	Top 500	Top 100
None	Random	None	50%	1/23k (simulated)	0.64 (active/Pak)	0.13 (active/Pak)
Known Couriers	Centroid	All	20%	1/18k		
		Outgoing	43%	1/27k		
	Random Forest		0.18%	1/9.9	5	1
+ Anchory Selectors			0.008%	1/14	21	6


Random Forest trained on Known Couriers + Anchory Selectors:

- 0.008% false alarm rate at 50% miss rate
- 46x improvement over random performance when evaluating its tasked precision at 100

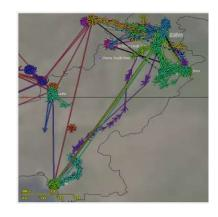
## Now, we'll investigate some findings after running these classifiers on +55M Pakistani selectors via MapReduce



Behavioral Feature Extraction

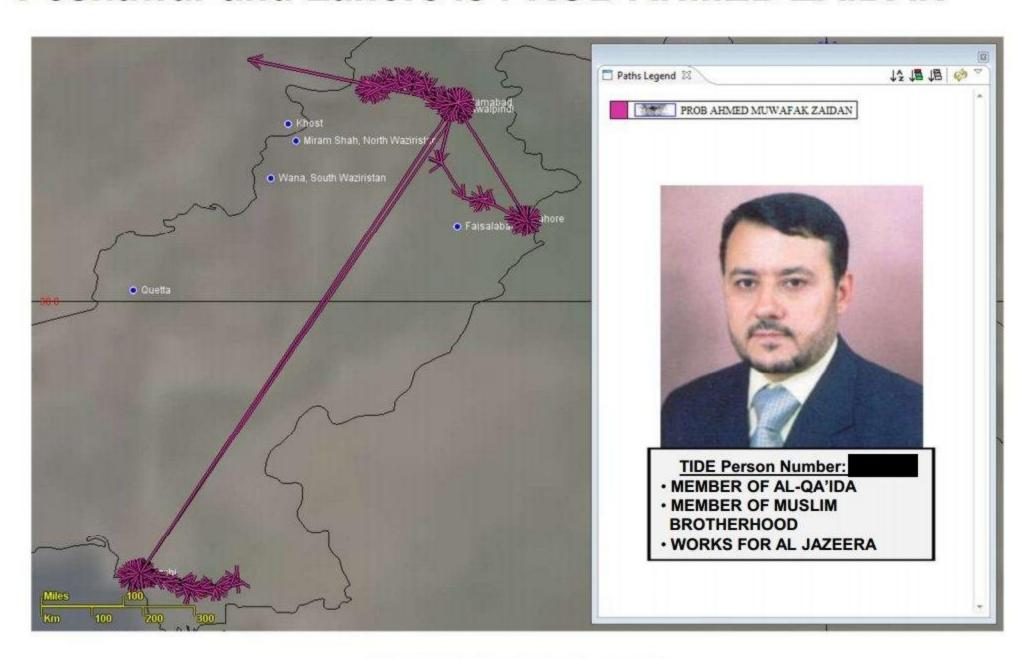


Cross Validation Experiment on AQSL Couriers

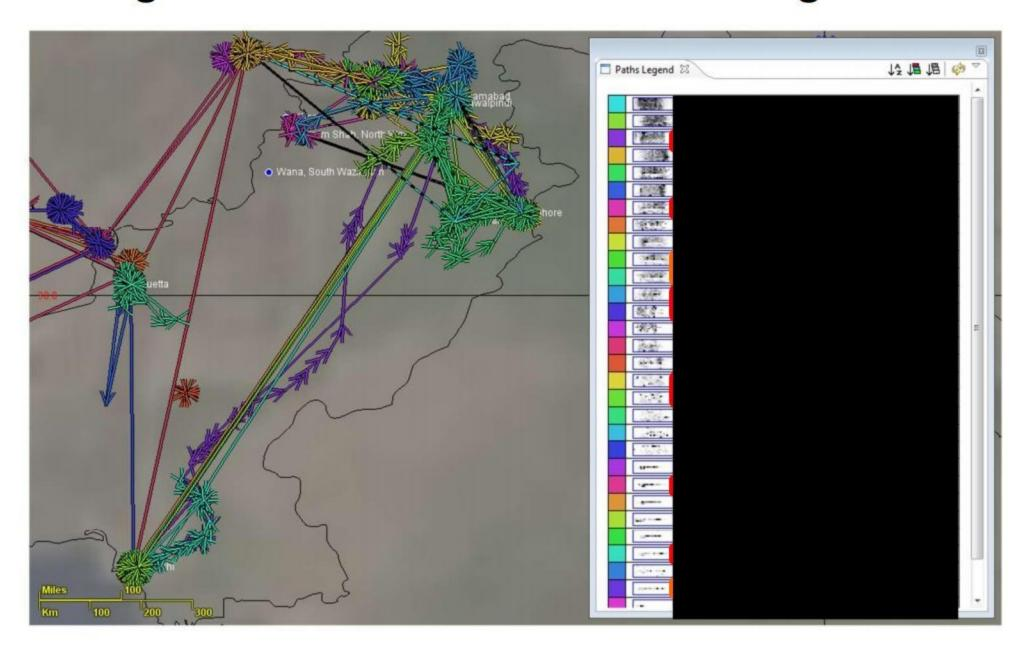


**Preliminary SIGINT Findings** 

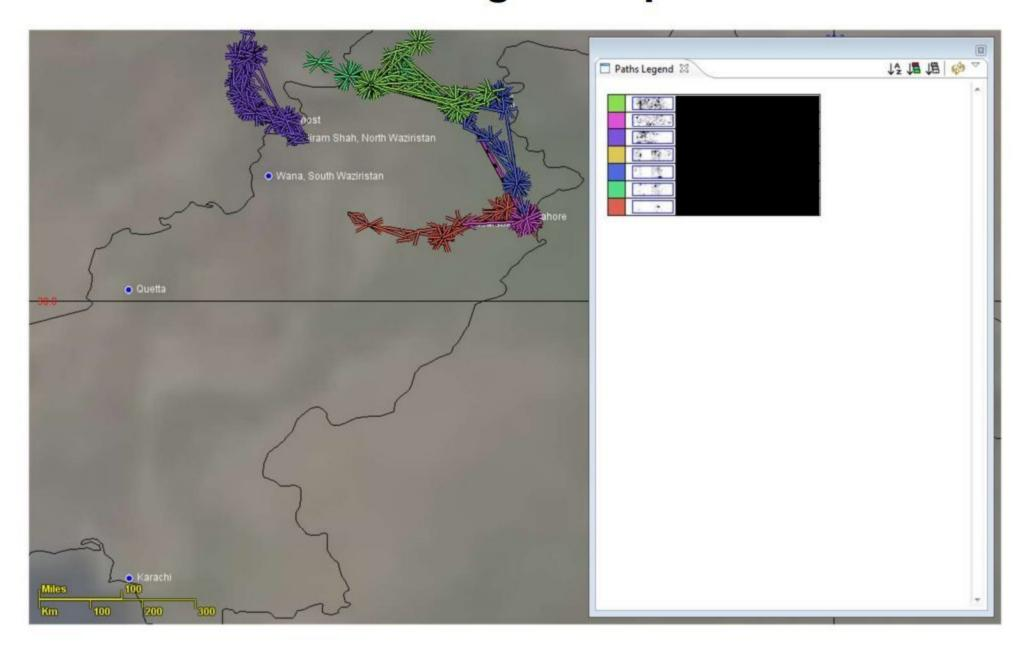
### The highest scoring selector that traveled to Peshawar and Lahore is PROB AHMED ZAIDAN



# In the top 500 scoring selectors, 21 are tasked leading us to believe that we're on the right track



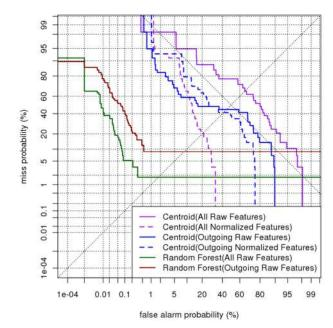
# We have also discovered many untasked selectors with interesting travel patterns



# Preliminary results indicate that we're on the right track, but much remains to be done

#### **Cross Validation Experiment:**

- Random Forest classifier operating at 0.18% false alarm rate at 50% miss
- Enhancing training data with Anchory selectors reduced that to 0.008%
- Mean Reciprocal Rank is ~1/10



#### **Preliminary SIGINT Findings:**

- Behavioral features helped discover similar selectors with "courier-like" travel patterns
- High number of tasked selectors at the top is hopefully indicative of the detector performing well "in the wild"

